

NE CRESCENT

PALM JUMEIRAH



A NEW WAVE OF LUXURY

LOCATION

LOCATED AT PALM JUMEIRAH

One of the world's most daring developments, the Palm Jumeirah in Dubai is a haven for vacationers. Jutting out into the Arabian Gulf, this artificial archipelago was built in the shape of a palm tree, with a 3-milelong trunk and a fan of fronds lined with luxury villas and five-star hotels.



2 MIN TO ATLANTIS



5 MIN TO NAKHEEL MALL



15 MIN TO BURJ AL ARAB



15 MIN TO DUBAI MARINA



15 MIN TO MALL OF THE EMIRATES



25 MIN TO DUBAI MALL



25 MIN TO DIFC



ARRIVE IN STYLE



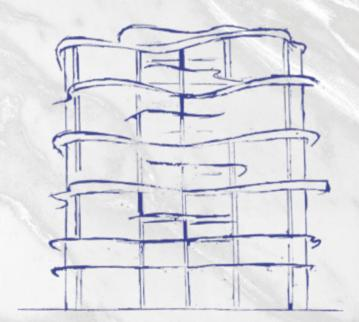
A prestigious new landmark in Palm Jumeirah, reserved for the select few. A stunning collection of 3-4 Bedroom Penthouses, 5 Bedroom Sky Villas and 6 Bedroom Sky Mansions, n a contemporary designer edifice. Redefining luxury, amenities, craftsmanship and a lifestyle beyond compare.



giving the building a wave-like and integrated architectural character. One Crescent has 25 luxurious "Villas & Penthouses in the Sky" with stunning views of the Ocean, Burj Al Arab and the Dubai skyline, as well as terraces with private swimming pools and spacious entertainment areas. The entire design employs a simple material palette to embrace the distinctive style and emanates luxury living via its prominent presence in the metropolis.

Each curve on the exterior is placed deliberately to hold the unit pools and green pockets,

A NEW WAVE OF LIVING




Killa Design is dedicated to creating innovative buildings that are timeless, environmentally sustainable, and contextually inspired. They are specialise in mixed-use, high rise, hospitality, office, and residential projects. also They have significant experience in retail, theatre, museum, urban design, and master planning projects. Driven by design excellence, Shaun Killa is an awardwinning architect with international experience spanning over 26 years. Throughout his career, Shaun has focused his design philosophy on buildings and masterplans that are sustainable, innovative, contextually inspired and have a holistic approach to the natural and economic environment which has led to numerous highly recognisable iconic projects.

Shaun Killa

Founder - Killa Design





The Residence aims to create a new standard of luxury living, and to make a lasting imprint.



Bringing to life the concept of "Villas in the sky". Inspired by the smooth and rhythmic curves of the Ocean waves. With distinctive features such as infinity edge pools, double height volumes, large terraces. The Residence aims to create a new standard of luxury living, and to make a lasting imprint.

UNIT DETAILS - TYPE A1

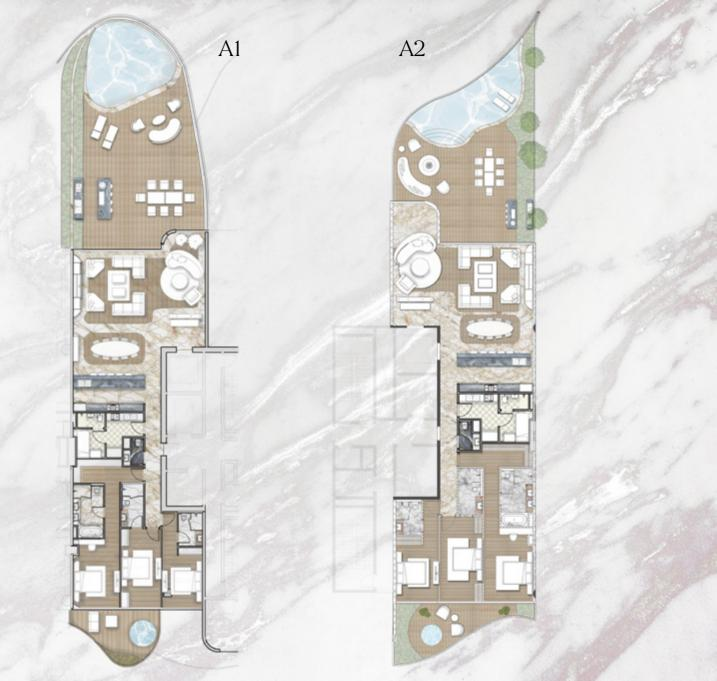
Residences	2,400 Sq.Ft.	223 Sq.M.
Terrace	1,800 Sq.Ft.	168 Sq.M.
Total	4200 Sq.Ft.	391 Sq.M

UNIT DETAILS - TYPE A2

Total	3,820 Sq.Ft.	355 Sq.M	
Terrace	1,420 Sq.Ft.	132 Sq.M.	
Residences	2,400 Sq.Ft.	223 Sq.M.	



FLO	FLOOR MAPPING	
FLOOR	MAP	
3rd	AI AZ	
5th		
7th		
9th		



UNIT DETAILS - TYPE B

Residences	2,400 Sq.Ft.	223 Sq.M.
Terrace	2,000 Sq.Ft. 4,400. Sq.Ft.	186 Sq.M. 409 Sq.M



FLO	FLOOR MAPPING	
FLOOR	М	AP
lst	BI	BI



UNIT DETAILS - TYPE C Corner

Residences	2,900 Sq.Ft.	270 Sq.M.
Terrace	1,830 Sq.Ft.	170 Sq.M.
Total	4,730 Sq.Ft.	440 Sq.M



FLOOI	R MAPPING
FLOOR	MAP
1st	



UNIT DETAILS - TYPE D1 Villa

Residences	2,800 Sq.Ft.	260 Sq.M.
Terrace	2,610 Sq.Ft.	245 Sq.M.
Total	5,410 Sq.Ft.	505 Sq.M

UNIT DETAILS - TYPE D2 VIlla

Total	3,750 Sq.Ft.	350 Sq.M	
Terrace	960 Sq.Ft.	90 Sq.M.	
Residences	2,790 Sq.Ft.	260 Sq.M.	



FLOO	R MAPPING
FLOOR	MAP
Ground	

D1



D2



UNIT AMENITIES

- 01. Living
- 02. Dining
- 03. Show Kitchen
- 04. Boh Kitchen
- 05. Powder Room
- 06. Master Suite
- 07. Master Lounge
- 08. Guest Room 1
- 09. Guest Room 2
- 10. Laundry Room
- 11. Staff Quarters
- 12. Outdoor Terrace
- 13. Private Pool
- 14. Outdoor Dining Area
- 15. Tepanyaki Staton
- 16. Outdoor Seating Area



BUILDING **AMENITIES**



24 x 7 Luxury Concierge Service



Screening Room



Gym & Yoga Studio



Dedicated Concierge App



Cigar Lounge



World Class Spa



Residents Lounge



Direct Beach Access



Dedicated Chauffeur Service



Infinity Pools



NE CRESCENT

PALM JUMEIRAH



A NEW WAVE OF LUXURY

LOCATION

LOCATED AT PALM JUMEIRAH

One of the world's most daring developments, the Palm Jumeirah in Dubai is a haven for vacationers. Jutting out into the Arabian Gulf, this artificial archipelago was built in the shape of a palm tree, with a 3-milelong trunk and a fan of fronds lined with luxury villas and five-star hotels.



2 MIN TO ATLANTIS



5 MIN TO NAKHEEL MALL



15 MIN TO BURJ AL ARAB



15 MIN TO DUBAI MARINA



15 MIN TO MALL OF THE EMIRATES



25 MIN TO DUBAI MALL



25 MIN TO DIFC



ARRIVE IN STYLE



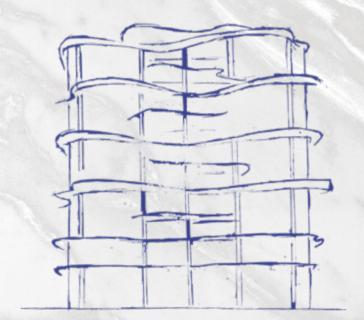
A prestigious new landmark in Palm Jumeirah, reserved for the select few. A stunning collection of 3-4 Bedroom Penthouses, 5 Bedroom Sky Villas and 6 Bedroom Sky Mansions, n a contemporary designer edifice. Redefining luxury, amenities, craftsmanship and a lifestyle beyond compare.



giving the building a wave-like and integrated architectural character. One Crescent has 25 luxurious "Villas & Penthouses in the Sky" with stunning views of the Ocean, Burj Al Arab and the Dubai skyline, as well as terraces with private swimming pools and spacious entertainment areas. The entire design employs a simple material palette to embrace the distinctive style and emanates luxury living via its prominent presence in the metropolis.

Each curve on the exterior is placed deliberately to hold the unit pools and green pockets,

A NEW WAVE OF LIVING




Killa Design is dedicated to creating innovative buildings that are timeless, environmentally sustainable, and contextually inspired. They are specialise in mixed-use, high rise, hospitality, office, and residential projects. also They have significant experience in retail, theatre, museum, urban design, and master planning projects. Driven by design excellence, Shaun Killa is an awardwinning architect with international experience spanning over 26 years. Throughout his career, Shaun has focused his design philosophy on buildings and masterplans that are sustainable, innovative, contextually inspired and have a holistic approach to the natural and economic environment which has led to numerous highly recognisable iconic projects.

Shaun Killa

Founder - Killa Design





The Residence aims to create a new standard of luxury living, and to make a lasting imprint.



Bringing to life the concept of "Villas in the sky". Inspired by the smooth and rhythmic curves of the Ocean waves. With distinctive features such as infinity edge pools, double height volumes, large terraces. The Residence aims to create a new standard of luxury living, and to make a lasting imprint.

UNIT DETAILS - TYPE PENTHOUSE

Total	5,460 Sq.Ft.	508 Sq.M
Terrace	1,895 Sq.Ft.	176 Sq.M.
Residences	3,565 Sq.Ft.	332 Sq.M.



FLOOR MAPPING	
FLOOR	MAP
2nd	
4th	
6th	



UNIT AMENITIES

- 01. Living
- 02. Dining
- 03. Show Kitchen
- 04. Boh Kitchen
- 05. Powder Room
- 06. Master Suite
- 07. Master Lounge
- 08. Guest Room 1
- 09. Guest Room 2
- 10. Guest Room 3
- 11. Laundry Room
- 12. Staff Quarters
- 13. Outdoor Terrace
- 14. Private Pool
- 15. Outdoor Dining Area
- 16. Tepanyaki Staton
- 16. Outdoor Seating Area



BUILDING **AMENITIES**



24 x 7 Luxury Concierge Service



Screening Room



Gym & Yoga Studio



Dedicated Concierge App



Cigar Lounge



World Class Spa



Residents Lounge



Direct Beach Access



Dedicated Chauffeur Service



Infinity Pools



NE CRESCENT

PALM JUMEIRAH



A NEW WAVE OF LUXURY

LOCATION

LOCATED AT PALM JUMEIRAH

One of the world's most daring developments, the Palm Jumeirah in Dubai is a haven for vacationers. Jutting out into the Arabian Gulf, this artificial archipelago was built in the shape of a palm tree, with a 3-milelong trunk and a fan of fronds lined with luxury villas and five-star hotels.



2 MIN TO ATLANTIS



5 MIN TO NAKHEEL MALL



15 MIN TO BURJ AL ARAB



15 MIN TO DUBAI MARINA



15 MIN TO MALL OF THE EMIRATES



25 MIN TO DUBAI MALL



25 MIN TO DIFC



ARRIVE IN STYLE




A prestigious new landmark in Palm Jumeirah, reserved for the select few. A stunning collection of 3-4 Bedroom Penthouses, 5 Bedroom Sky Villas and 6 Bedroom Sky Mansions, n a contemporary designer edifice. Redefining luxury, amenities, craftsmanship and a lifestyle beyond compare.



giving the building a wave-like and integrated architectural character. One Crescent has 25 luxurious "Villas & Penthouses in the Sky" with stunning views of the Ocean, Burj Al Arab and the Dubai skyline, as well as terraces with private swimming pools and spacious entertainment areas. The entire design employs a simple material palette to embrace the distinctive style and emanates luxury living via its prominent presence in the metropolis.

Each curve on the exterior is placed deliberately to hold the unit pools and green pockets,

A NEW WAVE OF LIVING




Killa Design is dedicated to creating innovative buildings that are timeless, environmentally sustainable, and contextually inspired. They are specialise in mixed-use, high rise, hospitality, office, and residential projects. also They have significant experience in retail, theatre, museum, urban design, and master planning projects. Driven by design excellence, Shaun Killa is an awardwinning architect with international experience spanning over 26 years. Throughout his career, Shaun has focused his design philosophy on buildings and masterplans that are sustainable, innovative, contextually inspired and have a holistic approach to the natural and economic environment which has led to numerous highly recognisable iconic projects.

Shaun Killa

Founder - Killa Design





The Residence aims to create a new standard of luxury living, and to make a lasting imprint.



Bringing to life the concept of "Villas in the sky". Inspired by the smooth and rhythmic curves of the Ocean waves. With distinctive features such as infinity edge pools, double height volumes, large terraces. The Residence aims to create a new standard of luxury living, and to make a lasting imprint.

UNIT DETAILS - SKY VILLA

	Residences	4,950 Sq.Ft.	460 Sq.M.	
_	Terrace	2,991 Sq.Ft.	278 Sq.M.	
	Total	7.941 Sa.Ft.	738 Sa.M	



FLOOR MAPPING		
FLOOR	MAP	
2nd	MA	
3rd	MA	
4th	MA	
5th	MA	
6th	H	
7th		





UNIT AMENITIES

- 01. Living
- 02. Dining
- 03. Show Kitchen
- 04. Boh Kitchen
- 05. Powder Room
- 06. Master Suite
- 07. Master Lounge
- 08. Guest Room 1
- 09. Guest Room 2
- 10. Guest Room 3
- 11. Guest Room 4
- 12. Office
- 13. Laundry Room
- 14. Staff Quarters x2
- 15. Outdoor Terrace
- 16. Private Pool
- 14. Outdoor Dining Area
- 15. Tepanyaki Staton
- 16. Outdoor Seating Area



BUILDING **AMENITIES**



24 x 7 Luxury Concierge Service



Screening Room



Gym & Yoga Studio



Dedicated Concierge App



Cigar Lounge



World Class Spa



Residents Lounge



Direct Beach Access



Dedicated Chauffeur Service



Infinity Pools