ELYSIAN MANSIONS

LACOONSIDE





A RENAISSANCE IN WATERFRONT LIVING

Set against the backdrop of a pristine lagoon stand the Lagoonside homes, the pinnacle of the Elysian Mansions. The Lagoonside residences are a renaissance in waterfront living, the only Mansions featuring private, direct access to the recreational Lagoon Al Ghaf.

Owners can choose between a number of distinct home types for these premium plots, with interior, exterior, and landscape designs tailored to your specifications.







TILAL AL GHAF MASTERPLAN



ELYSIAN MANSIONS

- Sandy Beach Beach Cabanas **℃** Beach Volleyball
- 🖋 Water Sports
- **₽** Central Park 🏍 18km Walking & Cycling Trails **•**. Table Tennis 🔍 Tennis Court

teri teti teti AAAAAA A F F F I

🕩 Indoor & Outdoor Gym 🦸 Children's Play Areas Basketball Court

- Outdoor Cinema
- 🟂 Skate Park
- 分 Water Splash Park
- Swimming Pools
- 🛃 Trampoline Parks
- International School
- 📔 Beach Restaurants & Cafés
- 着 Community Town Centre
- BBQ Stations

- Daycare
- Holistic Healthcare Facility
- Mosques
- 🖷 Retail Hub






AN OASIS OF REFINED LIVING

Elysian Mansions is an exclusive, residential waterfront enclave abutting the lagoon of Tilal Al Ghaf. Inspired by the Elysian Fields of Greek mythology, this hallmark luxury neighbourhood conceived by Majid Al Futtaim offers the most distinctive and thoughtful residences to date.

These bespoke, expertly crafted mansions are tailored to your tastes, with generous spaces, stunning finishes, and expansive pockets of natural beauty woven throughout the homes.





DISCOVER YOUR PERSONAL PARADISE







QUIETLY SOPHISTICATED



ELYSIAN MANSIONS

2



INTIMACY & HOSPITALITY



E L Y S I A N M A N S I O N S



CRAFTED WITH DISTINCTION

Led by contemporary architecture, yet rooted in classic home design, Elysian Mansions offers smart, technology-enabled homes with uncompromising aesthetics.



ELYSIAN MANSIONS





قلال الغاف Tilal Al Ghaf

E L Y S I A N M A N S I O N S

04. Terraced Gardens

08. The Clock Tower

16. The library of trees

20. Parking Area

A BESPOKE SANCTUARY



Grand double height entry



Largest exclusive park in Tilal Al Ghaf



Stone cladded exterior facades



Emphasis on the indoor/outdoor relationship



ELYSIAN MANSIONS

European kitchens with integrated appliances



Spacious walk-in closets with accessorized wardrobes



Car galleries for 6 to 8 cars





Access to exclusive beach & recreational lagoon



Secured gated community



Luxury marble flooring

Expansive terraces & outdoor spaces with upgrade options

Triple-height courtyards



Bespoke ergonomic & biophilic architecture





Elevator in each mansion



A selection of bespoke upgrades to suit your needs



Premium wooden flooring in bedrooms

TAILORED TO YOUR TASTES



Timeless



A selection of facade palettes, ranging from deep, moody stones to warm textured neutrals, captures the individual grandeur of each mansion-creating a bespoke and private oasis all your own.




Prestige

EXTERIOR FACADE MATERIALS TIMELESS

- 1. Stone Cladding
- 2. Render Paint
- 3. Textured Stone Cladding
- 4. Wood Effect Panels
- 5. Wood Effect Shutters
- 6. High Performance Class
- 7. Metal Sheets
- 8. Class Balustrade
- 9. Wood Effect Louvers

E L Y S I A N M A N S I O N S





4.








EXTERIOR FACADE MATERIALS PRESTIGE

- 1. Stone Cladding
- 2. Render Paint
- 3. Textured Stone Cladding
- 4. Wood Effect Panels
- 5. Wood Effect Shutters
- 6. High Performance Class
- 7. Metal Sheets
- 8. Glass Balustrade
- 9. Wood Effect Louvers

E L Y S I A N M A N S I O N S











TAILORED TO YOUR TASTES



Pearl



Inside the homes, a selection of interior palettes features rich, natural materials, including an array of veined marbles, carved timber, and charismatic metals, weave throughout the mansions, bestowing timeless, thoughtful elegance.

Onyx

INTERIOR MATERIALS MUSE, ARTIS, LEIA PEARL

- 1. Kitchen and Wardrobe Veneer
- 2. Clear Fluted Glass
- 3. Kitchen Island Marble
- 4. Marble General Flooring and Master Bathroom
- 5. Secondary Bathroom Porcelain Floor Tiles
- 6. Secondary Bathroom Porcelain Wall Tiles

E L Y S I A N M A N S I O N S

- 7. General Metal Accent
- 8. Bedroom Wood Flooring
- 9. Marble Vanity and Feature Wall





4.




INTERIOR MATERIALS MUSE, ARTIS, LEIA ONYX

- 1. Kitchen and Wardrobe Veneer
- 2. Clear Fluted Glass
- 3. Kitchen Island Marble
- 4. Marble General Flooring and Master Bathroom
- 5. Secondary Bathroom Porcelain Floor Tiles
- 6. Secondary Bathroom Porcelain Wall Tiles

E L Y S I A N M A N S I O N S

- 7. General Metal Accent
- 8. Bedroom Wood Flooring
- 9. Marble Vanity and Feature Wall



2.





THE COLLECTION



ELYSIAN MANSIONS









MUSE






















BASEMENT 580 sqm / 6,245 sqft



E L Y S I A N M A N S I O N S



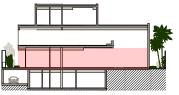


Amenities

Double Height Entry Double Height Spaces Private Home Elevator Underground Car Gallery Formal Living Area Two Family Living Areas Show Kitchen Closed Kitchen

GROUND FLOOR 349 sqm / 3,761 sqft





Triple Height Sunken Courtyard Nanny Room Guest Wing Home Office His & Hers Walk in Closets

Maid's Room Driver's Room

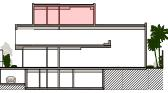
1,551 sqn
325 sc
132 se
1,093 sc

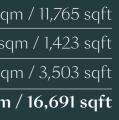
FIRST FLOOR 403 sqm / 4,338 sqft



SECOND FLOOR - ROOFTOP 218 sqm / 2,347 sqft





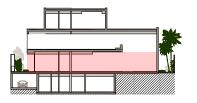


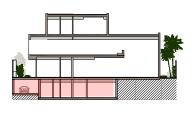


BASEMENT 580 sqm / 6,245 sqft











E L Y S I A N M A N S I O N S

Amenities

Double Height Entry Double Height Spaces Private Home Elevator Underground Car Gallery Formal Living Area Two Family Living Areas Show Kitchen Closed Kitchen

GROUND FLOOR 349 sqm / 3,761 sqft

Triple Height Sunken Courtyard Nanny Room Guest Wing Home Office His & Hers Walk in Closets

Maid's Room Driver's Room Mega Master Bedroom

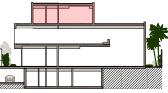
1,551 sqn
325 sc
132 s
1,093 sc


FIRST FLOOR 403 sqm / 4,338 sqft



SECOND FLOOR - ROOFTOP 218 sqm / 2,347 sqft



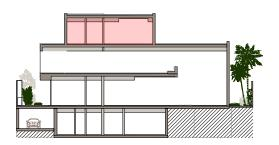








roof



OPTION 1 - SKY SUITE 218 sqm / 2,347 sqft







OPTION 2 - WELL-BEING 218 sqm / 2,347 sqft



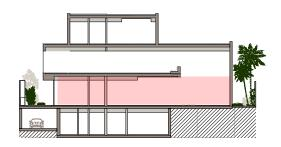
OPTION 3 - ROOF ENTERTAINMENT 218 sqm / 2,347 sqft



Disclaimer: The plans, drawings, images, dimensions, area and all information provided herein are indicative, provided for illustrative purposes only.



GROUND Floor



MAJLIS 373 sqm / 4,014 sqft





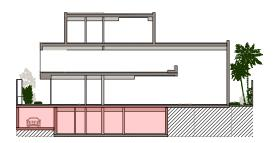


Disclaimer: The plans, drawings, images, dimensions, area and all information provided herein are indicative, provided for illustrative purposes only.

Pourposes only



BASEMENT



OPTION 1 - WELL-BEING 580 sqm / 6,245 sqft







OPTION 2 - MULTIPURPOSE 580 sqm / 6,245 sqft



OPTION 3 - ENTERTAINMENT 580 sqm / 6,245 sqft

























تلال الغاف Tilal Al Ghaf

(mil)

ELYSIAN MANSIONS 0

0











$\Lambda RTIS$









Double Height Entry Double Height Spaces Private Home Elevator Underground Car Gallery

GROUND FLOOR

350 sqm / 3,768 sqft

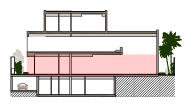
Formal Living Area Two Family Living Areas Show Kitchen Closed Kitchen

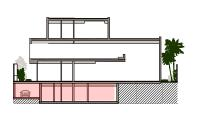
BASEMENT 585 sqm / 6,301 sqft











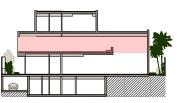


E L Y S I A N M A N S I O N S Butler Space Guest Suite Home Office His & Hers Walk in Closets Nanny Room Maid's Room Driver's Room

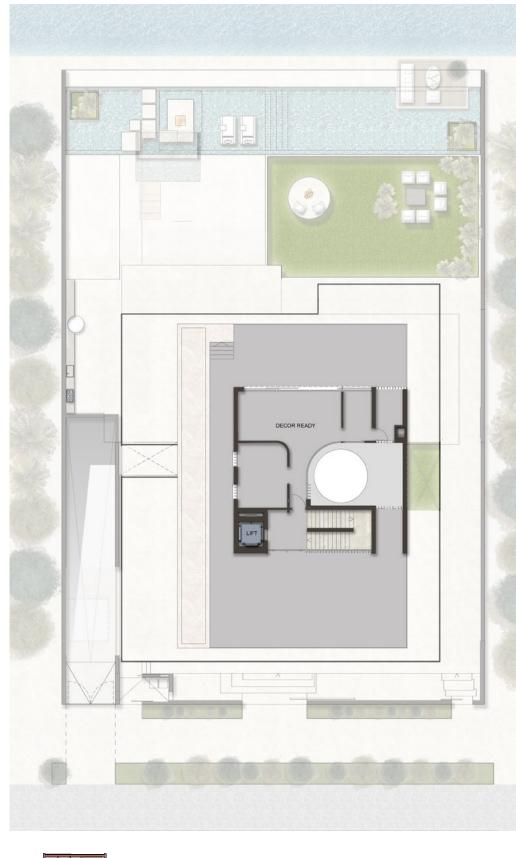
1,672 sqn	Total Area
369 s	Garage
298 so	Balcony/Terrace
1,005 sc	Internal Area

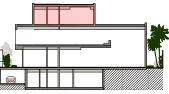
FIRST FLOOR 439 sqm / 4,723 sqft

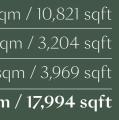




SECOND FLOOR - ROOFTOP 297 sqm / 3,202 sqft









Double Height Entry Double Height Spaces Private Home Elevator Underground Car Gallery

GROUND FLOOR

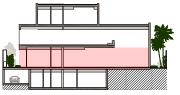
350 sqm / 3,768 sqft

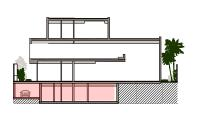
Formal Living Area Two Family Living Areas Show Kitchen Closed Kitchen

BASEMENT 585 sqm / 6,301 sqft











E L Y S I A N M A N S I O N S Butler Space Guest Suite Home Office His & Hers Walk in Closets Nanny Room Driver's Room Mega Master Bedroom Maid's Room

otal Area	1,672 sqn
Darage	369 s
alcony/Terrace	298 so
nternal Area	1,005 sc

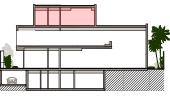
SECOND FLOOR - ROOFTOP


297 sqm / 3,202 sqft

FIRST FLOOR 439 sqm / 4,723 sqft













Double Height Entry Double Height Spaces Private Home Elevator Underground Car Gallery

GROUND FLOOR

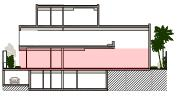
350 sqm / 3,768 sqft

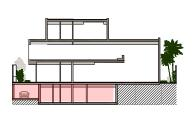
Formal Living Area Two Family Living Areas Show Kitchen Closed Kitchen

BASEMENT 585 sqm / 6,301 sqft









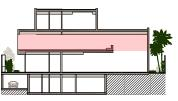


E L Y S I A N M A N S I O N S Butler Space Majlis Home Office His & Hers Walk in Closets Nanny Room Maid's Room Driver's Room

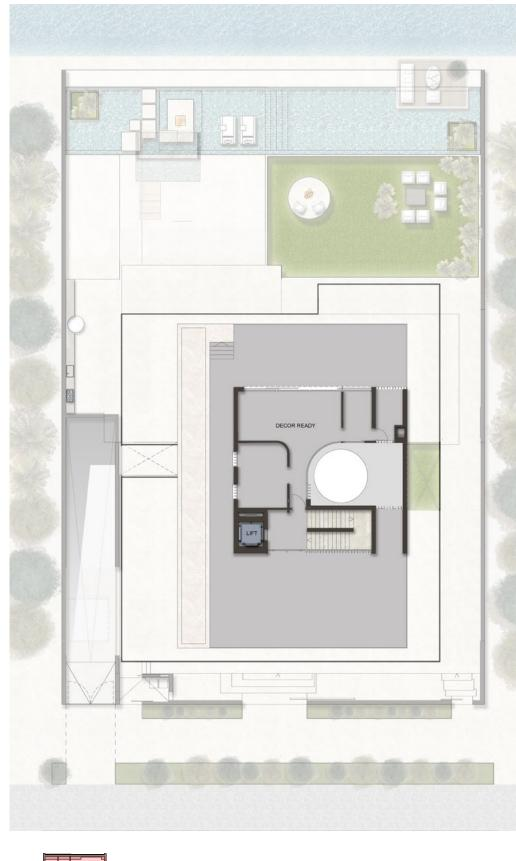
Total Area	1,672 sqn
Garage	369 s
Balcony/Terrace	298 sc
Internal Area	1,005 sc

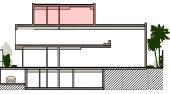
FIRST FLOOR 439 sqm / 4,723 sqft






SECOND FLOOR - ROOFTOP 297 sqm / 3,202 sqft









Double Height Entry Double Height Spaces Private Home Elevator Underground Car Gallery

GROUND FLOOR

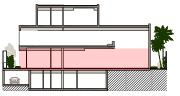
350 sqm / 3,768 sqft


Formal Living Area Two Family Living Areas Show Kitchen Closed Kitchen

BASEMENT 585 sqm / 6,301 sqft











E L Y S I A N M A N S I O N S Butler Space Majlis Home Office His & Hers Walk in Closets Nanny Room Driver's Room Maid's Room Mega Master Bedroom

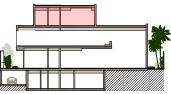
Total Area	1,672 sqn
Garage	369 s
Balcony/Terrace	298 sc
Internal Area	1,005 sc


FIRST FLOOR 439 sqm / 4,723 sqft





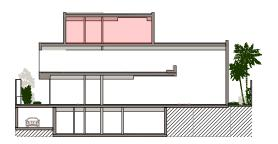








ROOF



OPTION 1 - WELL-BEING 297 sqm / 3,202 sqft







OPTION 2 - SKY SUITE 297 sqm / 3,202 sqft




OPTION 3 - ENTERTAINMENT 297 sqm / 3,202 sqft



Disclaimer: The plans, drawings, images, dimensions, area and all information provided herein are indicative, provided for illustrative purposes only.



BASEMENT



OPTION 1 - WELL-BEING 585 sqm / 6,301 sqft







OPTION 2 - ENTERTAINMENT 585 sqm / 6,301 sqft







00

ARTIS - MASTER BEDROOM

















$LEI\Lambda$

















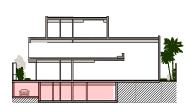






BASEMENT 643 sqm / 6,923 sqft



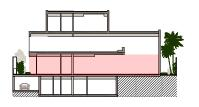






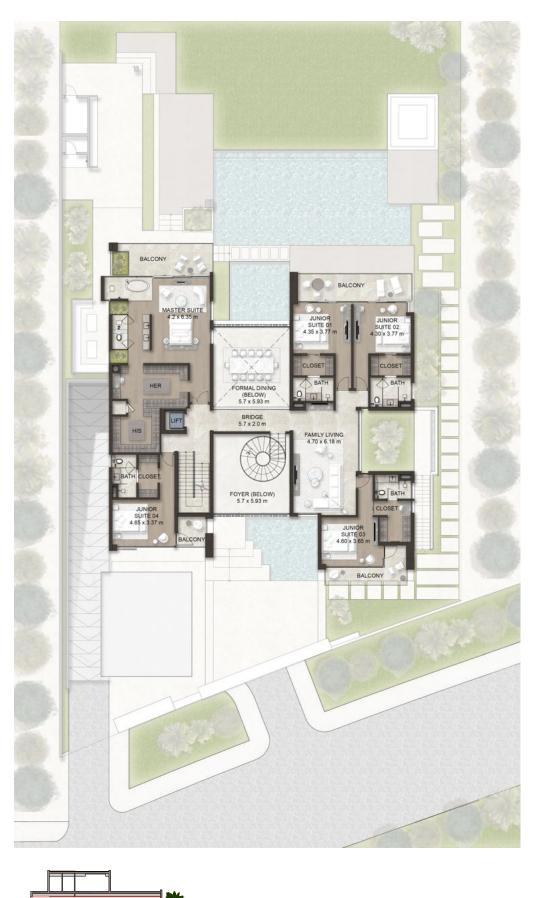
GROUND FLOOR 388 sqm / 4,179 sqft



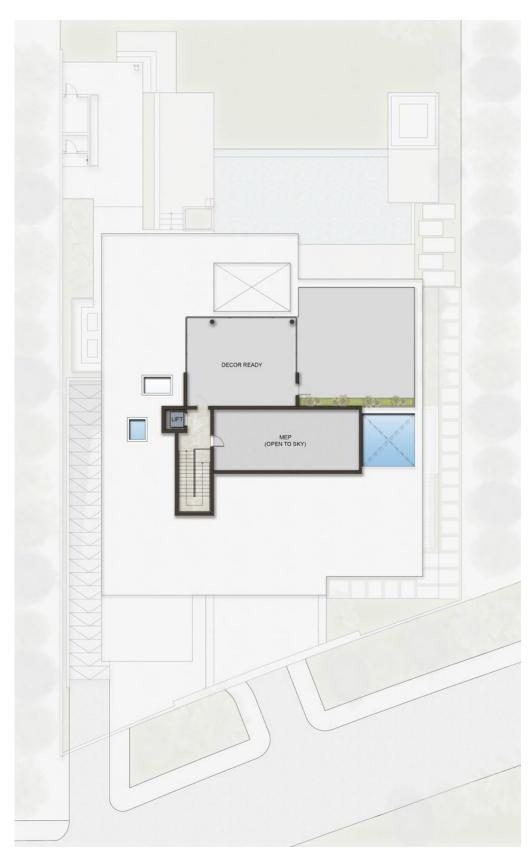


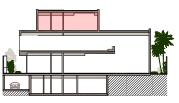
Total Area	1,581 sqm
Garage	256 sq
Balcony/Terrace	133 sc
Internal Area	1,192 sqn

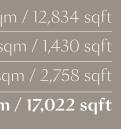
FIRST FLOOR 388 sqm / 4,172 sqft



ROOFTOP 162 sqm / 1,749 sqft



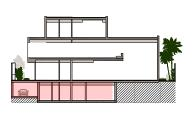






BASEMENT 643 sqm / 6,923 sqft



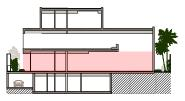






GROUND FLOOR 388 sqm / 4,179 sqft



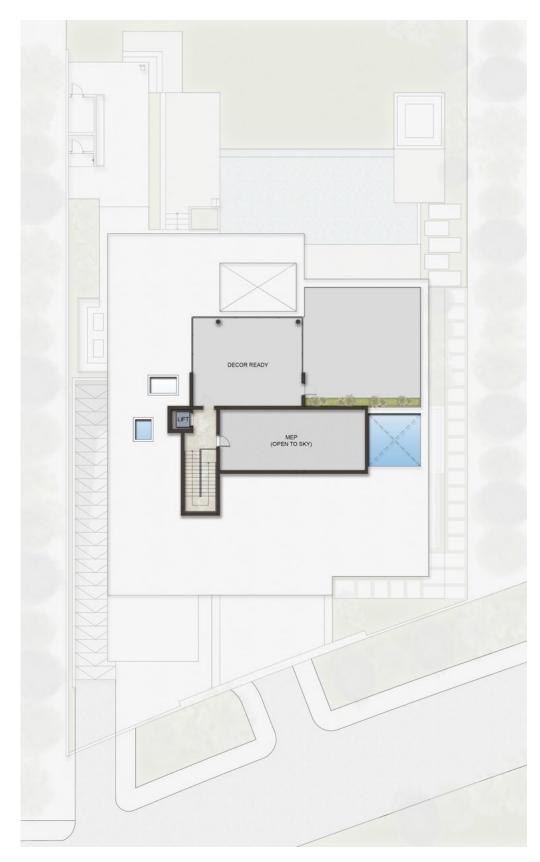


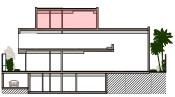
Total Area	1,581 sqm
Garage	256 sq
Balcony/Terrace	133 sc
Internal Area	1,192 sqr

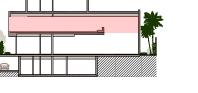
FIRST FLOOR 388 sqm / 4,172 sqft




ROOFTOP 162 sqm / 1,749 sqft



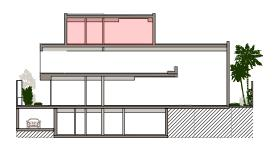








roof



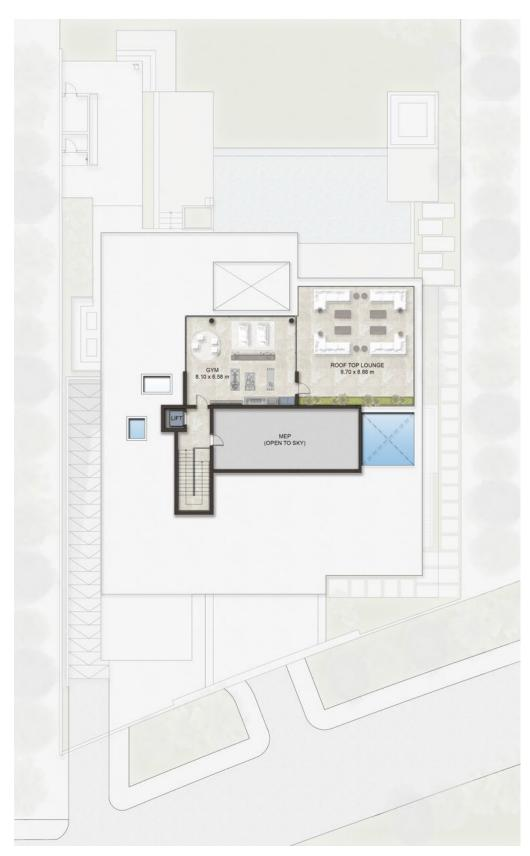
OPTION 1 - ENTERTAINMENT 162 sqm / 1,749 sqft





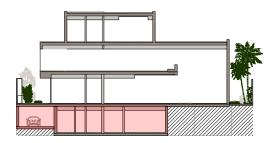


OPTION 2 - WELL BEING 162 sqm / 1,749 sqft





BASEMENT



OPTION 1 - ENTERTAINMENT 643 sqm / 6,923 sqft







OPTION 2 - WELL BEING 643 sqm / 6,923 sqft













ELYSIAN MANSIONS









